

AZZ Inc. Investor Presentation NYSE:AZZ

Midwest IDEAS Conference August 25,26 2021

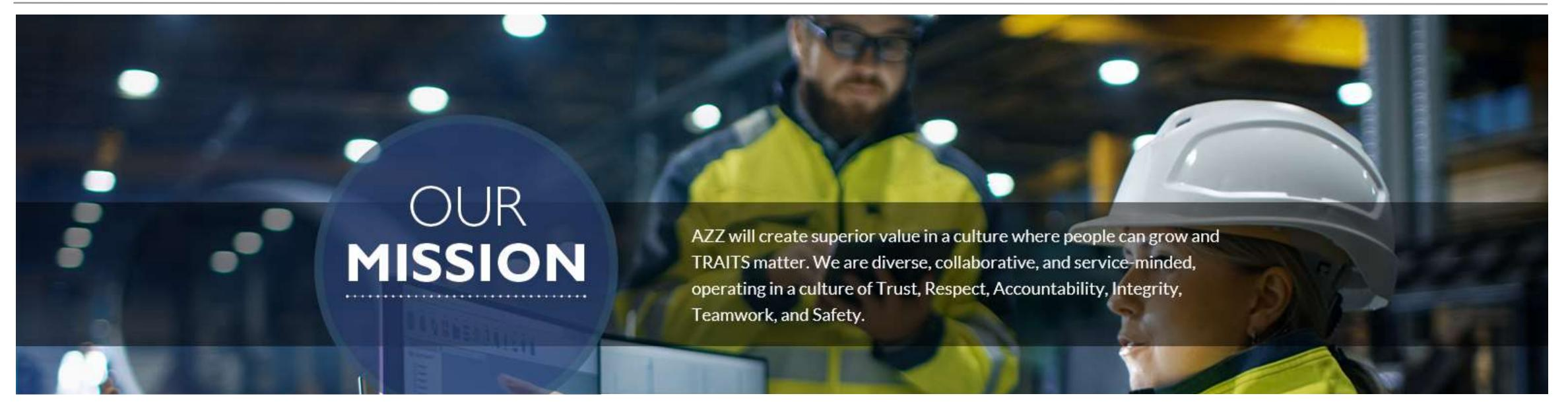


Safe Harbor Statement

Certain statements herein about our expectations of future events or results constitute forward-looking statements for purposes of the safe harbor provisions of The Private Securities Litigation Reform Act of 1995, including the statements regarding our strategic and financial initiatives. You can identify forward-looking statements by terminology such as "may," "should," "expects," "plans," "intends," "anticipates," "believes," "estimates," "predicts," "potential," "continue," or the negative of these terms or other comparable terminology. Such forward-looking statements are based on currently available competitive, financial and economic data and management's views and assumptions regarding future events. Such forward-looking statements are inherently uncertain, and investors must recognize that actual results may differ from those expressed or implied in the forward-looking statements. Certain factors could affect the outcome of the matters described herein. This presentation may contain forward-looking statements that involve risks and uncertainties including, but not limited to, changes in customer demand for our products and services, including demand by the power generation markets, electrical transmission and distribution markets, the industrial markets, and the metal coatings markets. In addition, within each of the markets we serve, our customers and our operations could potentially be adversely impacted by the ongoing COVID-19 pandemic. We could also experience fluctuations in prices and raw material cost, including zinc and natural gas used in the hot-dip galvanizing process; supply-chain vendor delays; customer requested delays of our products or services; delays in additional acquisition opportunities; currency exchange rates; adequacy of financing; availability of experienced management and employees to implement AZZ's growth strategy; a downturn in market conditions in any industry relating to the products we inventory or sell or the services that we provide; economic volatility or changes in the political stability in the United States and other foreign markets in which we operate; acts of war or terrorism inside the United States or abroad; and other changes in economic and financial conditions. AZZ has provided additional information regarding risks associated with the business in AZZ's Annual Report on Form 10-K for the fiscal year ended February 28, 2021 and other filings with the Securities and Exchange Commission ("SEC"), available for viewing on AZZ's website at www.azz.com and on the SEC's website at www.sec.gov. You are urged to consider these factors carefully in evaluating the forward-looking statements herein and are cautioned not to place undue reliance on such forward-looking statements, which are qualified in their entirety by this cautionary statement. These statements are based on information as of the date hereof and AZZ assumes no obligation to update any forward-looking statements, whether as a result of new information, future events, or otherwise.



Vision and Values



GUIDING VALUES

- We Value Our Dedicated Employees and their communities by fully training and equipping them, and providing a safe environment to grow
- We Value Our Customers by reliably providing highquality products and services with outstanding customer service
- We Value Our Shareholders by striving to consistently provide solid returns



Environmental, Social and Governance "ESG"

- Formed Sustainability Council with Board oversight
- Integrating Sustainability into our operations and Company culture
- Continued Commitment to Employee Safety, Development and Diversity
- Experienced Board from a range of relevant backgrounds



Strategic and Financial Initiatives to Enhance Shareholder Value

Metal Coatings

Focus on Driving Profitable Growth

- #1 in hot-dip galvanizing
- Strategic plant network with superior service
- Highly attractive margins and returns
- Pipeline of synergistic Metal Coatings acquisitions in North America
- Resilient performance through COVID-19 uncertainty

Infrastructure Solutions

Conducting Comprehensive Review

- More severely impacted by COVID-19
- Drive cost and margin improvement
- Exit of low performing and low value creation businesses underway
- Maintaining competitive position to maximize value in post COVID-19 recovery
- Evaluating opportunities to accelerate becoming a focused Coatings company

Strengthened Management Team

- Appointed CFO with deep accounting, controls and compliance experience
- Appointed SVP of Investor Relations to enhance investor communication
- Filled Segment Chief Operating Officer roles with internal promotions in FY2021

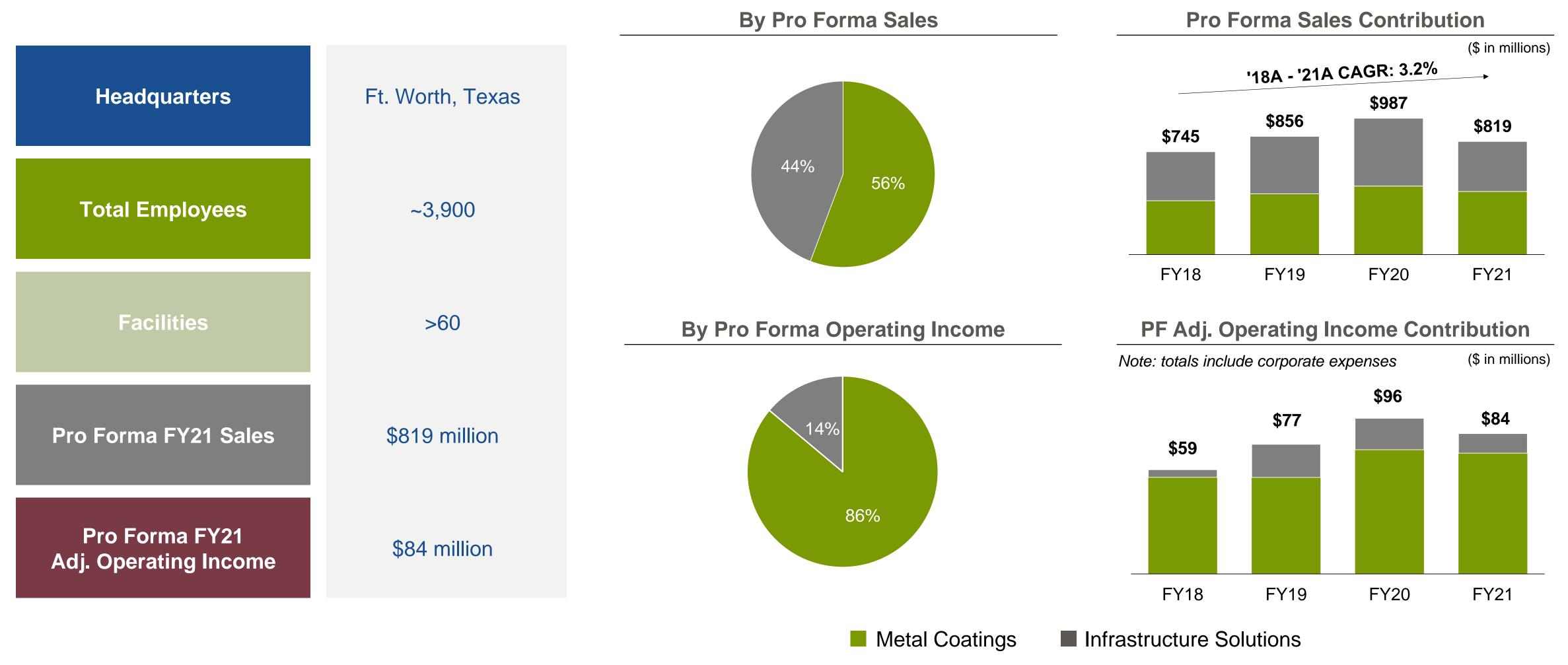
Capital Allocation

Increased Returns to Shareholders

- Deploy balance sheet targeting a net leverage ratio of 2.5x
- Board authorized \$100M share repurchase program 1.2 million shares \$48.3 million purchased FY21
- Continued prioritization of coatings acquisitions
- Grow dividend over time
- Subject to macro environment



AZZ at a Glance (NYSE: AZZ)



Note: Financials pro forma for divestitures of Galvabar, NLI and SMS and one-time expenses. See appendix for reconciliation to reported GAAP financials



Our Current Portfolio

Metal Coatings (PF FY21 Sales: \$457 million)

#1 in Hot-Dip Galvanizing of Fabricated Steel

Galvanizing





Protects, extends and enhances critical infrastructure

Surface Technologies



- Powder coatings
- Plating
- Anodizing



- Corrosion + cosmetic benefits
- Highly automated

Infrastructure Solutions (PF FY21 Sales: \$362 million)

Diverse portfolio of Electrical and Industrial businesses

Electrical Products



Enclosure Systems



High Voltage Bus



Switchgear

Medium Voltage Bus



Tubular Products



Lighting Systems

Industrial Solutions





Specialty weld overlay services for critical component maintenance & repair

Note: Financials pro forma for divestitures of Galvabar, NLI and SMS. See appendix for reconciliation to reported GAAP financials



Our Leading Metal Coatings Business

Key Facts

\$457

Pro Forma FY21 Adj. **Operating** Income

Pro Forma

FY21 Sales

(% Margin)

Facilities

Service Offerings



\$108 million

million

23.5%

45

Business Highlights



- Unmatched protection and corrosion resistance for prefabricated steel
- Strategic footprint offers significant advantage
- Essential service to critical infrastructure



Includes powder coating, anodizing and plating

- Highly fragmented landscape with diverse end markets
- Addresses cosmetic as well as corrosion needs for metal coatings and finishing
- Significant runway for profitable expansion

End Markets Served



Industrial: 26%



Construction: 25%



OEM: 15%



Utility: 16%



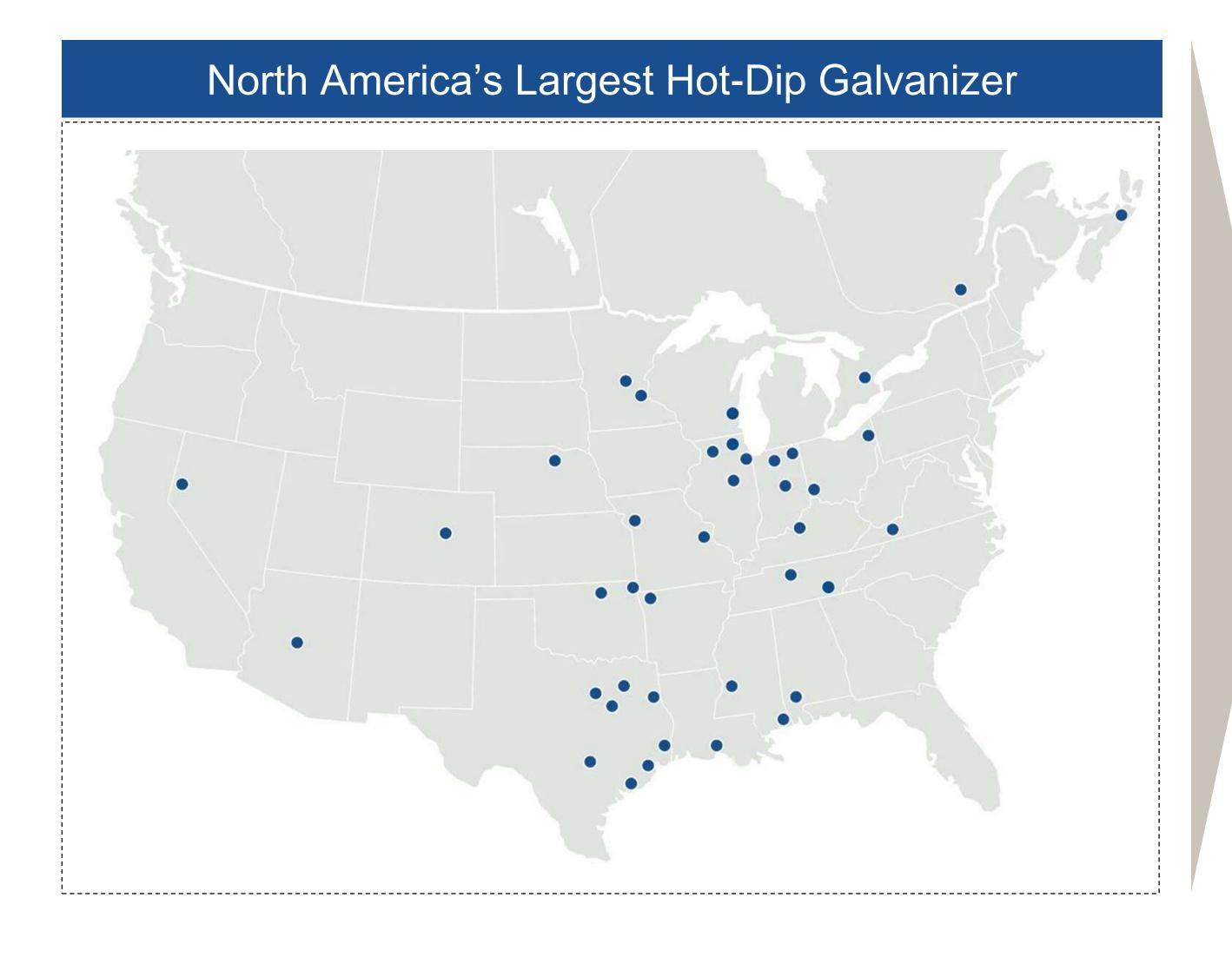
Petrochem: 4%



Other: 14%



1 Hot-Dip Galvanizing Market Position in North America



- Expansive footprint with 39 galvanizing locations throughout the U.S. and Canada
 - Proximity to customers offers competitive advantage
 - Strong back-office and logistics network drive sales and operational efficiencies
 - Facilities differentiated on services and quality
- Compelling platform poised for growth
 - Geographic expansion
 - Adjacency opportunities in corrosion protection
 - Digital Galvanizing System driving greater operational efficiency, productivity and customer service

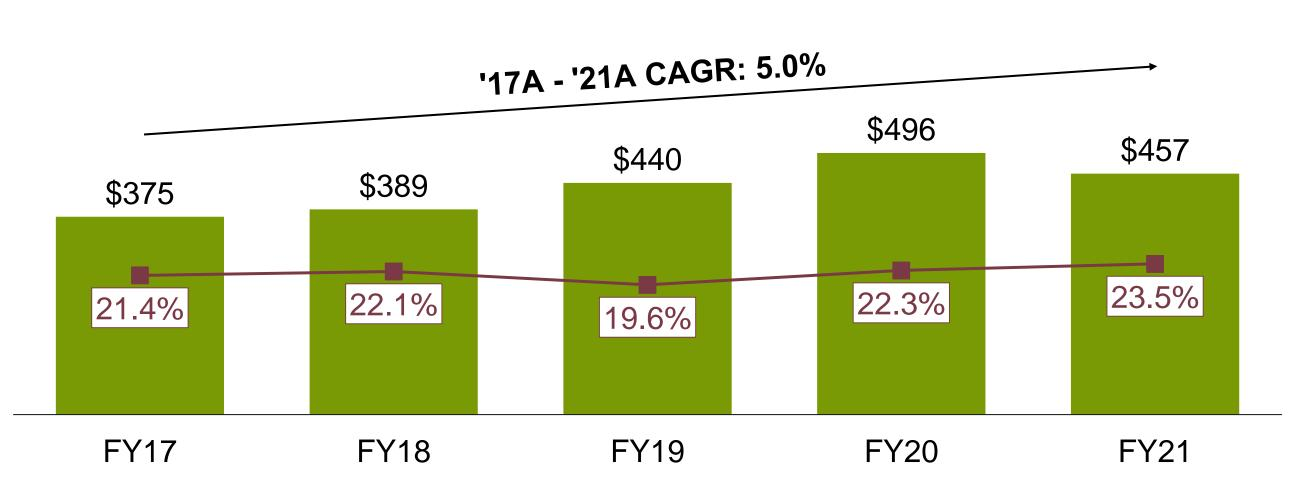


We Expect to Continue our Outperformance in Metal Coatings

Adj. Operating Income Margin







Growth Drivers

- Digital Galvanizing System
- Reconfigured salesforce
- 8 bolt-on acquisitions since 2017

Pro Forma Sales

- Expand Spin Galvanizing
- Focused growth on other coatings applications

Near Term Priorities

- Maintain strong performance despite COVID challenges
- Target GDP+ growth driven by value-added services and M&A
- Continue to target 21 23% operating margins for the segment

Note: Financials pro forma for divestiture of Galvabar. See appendix for reconciliation to reported GAAP financials



Considerations for Maximizing Value of Infrastructure Solutions

Portfolio Analysis

- Group of legacy businesses with minimal overlap or synergies
- Businesses that do not currently meet margin / return criteria
- Actively pruning portfolio divested NLI and SMS
- End-markets more severely impacted by COVID-19
- Maintain operating focus and cash conservation in current environment

Segment Overview

PF Sales







\$244 million







~11% Other

~15% Industrial



PF	Sales

Geography

mix

\$119 million



PF Adj. Operating
margin

Low single digit



~60% Refining ~40% Other

Geography mix

~72% North America ~28% Other

Note: Represents Fiscal Year 2020 financials pro forma for divestitures of NLI and SMS and one-time expenses. See appendix for reconciliation to reported GAAP financials

ndustrial



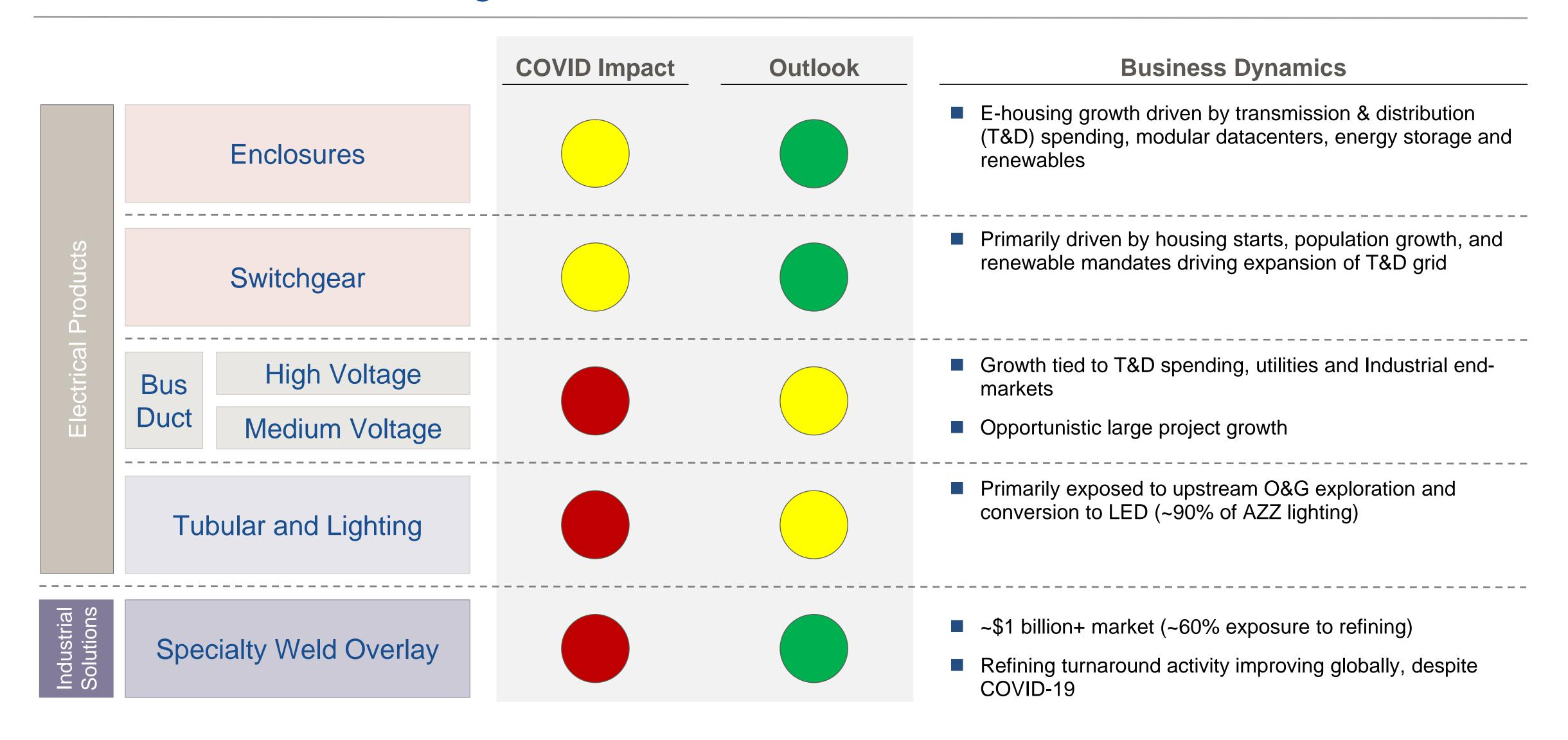
Infrastructure Solutions is a Portfolio of Diverse Businesses

			% Segment ¹	# of Locations		
	Enclosures		24%	3	 Manufacturer of custom modular enclosures ("e-houses"), as well as relay panels Integration of customer furnished equipment 	Control Centers Power Distr. Centers Centers
0+0-1	Swi	Switchgear		2	 Leading independent provider of 38kV switchgear Padmount and Arc-Resistant Switchgear 	Emergency Mobile Substations Mining Mining
Electrical Products		High Voltage	13%	2	 Global leader in high-voltage SF₆ gas insulated bus products Voltage ranges from 115kV to 1,200kV 	SF ₆ Gas Insulated Lines Cooling Units High-Current Contact
		Medium Voltage	4%	1	 Innovative medium voltage bus duct products Product line includes isolated phase duct, segregated and non-segregated phase duct 	Isolated Bus Duct System Segregated Bus Duct Systems Non-Segregated. Bus Duct Systems Systems
		Tubular and Lighting		2	 Harsh and Hazardous Duty Lighting manufacturer with 75 year history Full length tubing as well as pup-joints 	Oil Field Lighting Marine Lighting Full-Length Tubing
Industrial	Solutions Solutions	ialty Weld verlay	33%	5	 Industry leading life extension and repair processes to address low cycle fatigue failure in coke drums and reactors World's largest installed base for the mitigation of fireside corrosion Turnaround driven business 	Water-wall Service Water-wall Service Heater / Furnace Service Pipe & Piping Service Coke Drum Repair

Proportion of Fiscal Year 2020 segment sales of \$491mm pro forma for divestitures of NLI and SMS.
 See appendix for reconciliation to reported GAAP financials



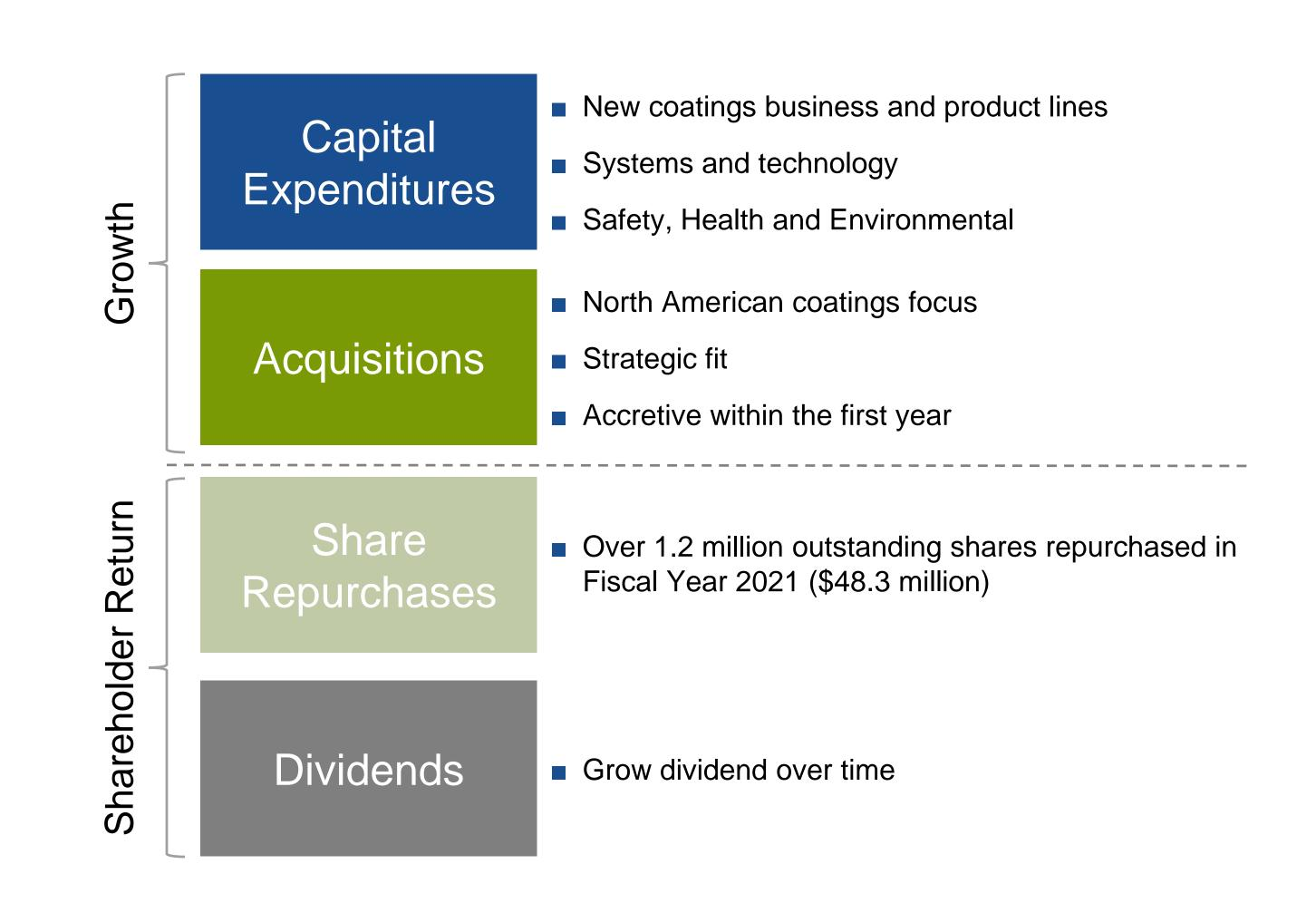
Infrastructure Solutions Segment: Market and Trends





Targeting Increased Capital Return to Shareholders

- Deploy balance sheet to target a net leverage ratio of 2.5x
- Board authorized \$100M share repurchase program
- Continued prioritization of coatings acquisitions
- Subject to macro environment



Q&A

Appendix and Additional Information



Reconciliation of Segment Financials

Fiscal Year 2017 Segment					
\$(millions)	As Reported (a)	Adjustment		As Adjusted	
Sales	863.5	(99.9)		763.6	
Metal Coatings	375.5	(0.2)	(1)	375.4	
Infrastructure Solutions	488.0	(99.7)	(2)	388.3	
Operating Profit	98.9	(8.7)		90.2	
Metal Coatings	79.0	1.1	(1)	80.2	
Infrastructure Solutions	52.6	(9.8)	(2)	42.7	
Corporate Expenses	(32.7)	-		(32.7)	

\$(millions)	As Reported (a)	Adjustment		As Adjusted
Sales	810.4	(65.9)		744.5
Metal Coatings	389.4	(0.1)	(1)	389.3
Infrastructure Solutions	421.0	(65.9)	(2)	355.2
Operating Profit	48.2	10.3		58.5
Metal Coatings	84.3	1.7	(1)	86.1
Infrastructure Solutions	(1.8)	8.5	(3)	6.8
Corporate Expenses	(34.3)	-		(34.3

- (a) Reported in conformity with US GAAP
- (1) Reflects impact of Galvabar divestiture (closed in Jul. 2020)
- (2) Reflects impact of NLI and SMS divestitures (closed in Feb. 2020 and Oct. 2020, respectively)

(a) – Reported in conformity with US GAAP

Fiscal Year 2018 Segment

- (1) Reflects impact of Galvabar divestiture (closed in Jul. 2020)
- (2) Reflects impact of NLI and SMS divestitures (closed in Feb. 2020 and Oct. 2020, respectively) and a \$3.8M one-time adjustment in the electrical business
- (3) Reflects (\$5.4M) impact of NLI and SMS divestitures and add back of \$5.3M non-recurring expenses in electrical business and \$8.6M in industrial business



Reconciliation of Segment Financials (Cont'd)

Fiscal Year 2019 Segment				
\$(millions)	As Reported (a)	Adjustment		As Adjusted
Sales	927.1	(71.3)		855.8
Metal Coatings	440.3	(0.7)	(1)	439.5
Infrastructure Solutions	486.8	(70.6)	(2)	416.2
Operating Profit	77.0	0.5		77.4
Metal Coatings	83.6	2.4	(1)	86.0
Infrastructure Solutions	31.3	(1.9)	(2)	29.4
Corporate Expenses	(38.0)	-		(38.0)

Fiscal Year 2020 Segment					
\$(millions)	As Reported (a)	Adjustment		As Adjusted	
Sales	1,061.8	(74.9)		986.9	
Metal Coatings	499.0	(2.8)	(1)	496.1	
Infrastructure Solutions	562.8	(72.1)	(2)	490.7	
Operating Profit	79.3	16.4		95.8	
Metal Coatings	107.9	2.7	(1)	110.6	
Infrastructure Solutions	32.8	(4.9)	(2)	28.0	
Corporate Expenses	(42.8)	-		(42.8)	
Loss of Disposal of Business	(18.6)	18.6	(3)	_	

- (a) Reported in conformity with US GAAP
- (1) Reflects impact of Galvabar divestiture (closed in Jul. 2020)
- (2) Reflects impact of NLI and SMS divestitures (closed in Feb. 2020 and Oct. 2020, respectively)

- (a) Reported in conformity with US GAAP
- (1) Reflects impact of Galvabar divestiture (closed in Jul. 2020)
- (2) Reflects impact of NLI and SMS divestitures (closed in Feb. 2020 and Oct. 2020, respectively)
- (3) Reflects add back related to loss on sale of NLI



Reconciliation of Segment Financials (Cont'd)

Fiscal Year 2021 Segment					
\$(millions)	As Reported (a)	Adjustment		As Adjusted	
Sales	838.9	(19.8)		819.1	
Metal Coatings	457.8	(0.9)	(1)	456.9	
Infrastructure Solutions	381.1	(18.9)	(2)	362.2	
Operating Profit	61.6	22.5		84.1	
Metal Coatings	95.9	11.6	(1)	107.5	
Infrastructure Solutions	6.5	10.9	(2)	17.4	
Corporate Expenses	(40.8)	-		(40.8)	

- (a) Reported in conformity with US GAAP
- (1) Reflects impact of Galvabar divestiture (closed in Jul. 2020) and related restructuring and impairment charges
- (2) Reflects impact of NLI and SMS divestitures (closed in Feb. 2020 and Oct. 2020, respectively) and related restructuring and impairment charges

Thank You NYSE: AZZ