

Disclaimers

Cautionary Statements Regarding Forward Looking Statements - Certain statements herein about our expectations of future events or results constitute forwardlooking statements for purposes of the safe harbor provisions of The Private Securities Litigation Reform Act of 1995, including the statements regarding our strategic and financial initiatives. You can identify forward-looking statements by terminology such as "may," "should," "expects," "plans," "intends," "anticipates," "believes," "estimates," "predicts," "potential," "continue," or the negative of these terms or other comparable terminology. Such forward-looking statements are based on currently available competitive, financial and economic data and management's views and assumptions regarding future events. Such forward-looking statements are inherently uncertain, and investors must recognize that actual results may differ from those expressed or implied in the forward-looking statements. Certain factors could affect the outcome of the matters described herein. This presentation may contain forward-looking statements that involve risks and uncertainties including, but not limited to, changes in customer demand for our products and services, including demand by the power generation markets, electrical transmission and distribution markets, the industrial markets, and the metal coatings markets. In addition, within each of the markets we serve, we also continue to experience additional increases in labor costs, components, and raw materials including zinc and natural gas which are used in the hot-dip galvanizing process; supply-chain vendor delays; customer requested delays of our products or services; delays in additional acquisition or disposition opportunities; currency exchange rates; availability of experienced management and employees to implement the Company's growth strategy; a downturn in market conditions in any industry relating to the products we inventory or sell or the services that we provide; economic volatility or changes in the political stability in the United States and other foreign markets in which we operate; acts of war or terrorism inside the United States or abroad; and other changes in economic and financial conditions. The Company has provided additional information regarding risks associated with the business in the Company's Annual Report on Form 10-K for the fiscal year ended February 28, 2022, and other filings with the Securities and Exchange Commission ("SEC"), available for viewing on the Company's website at www.azz.com and on the SEC's website at www.sec.gov. You are urged to consider these factors carefully in evaluating the forward-looking statements herein and are cautioned not to place undue reliance on such forward-looking statements, which are qualified in their entirety by this cautionary statement. These statements are based on information as of the date hereof and the Company's assumes no obligation to update any forward-looking statements, whether as a result of new information, future events, or otherwise.

Non-GAAP - Regulation G Disclosures – In addition to reporting financial results in accordance with Generally Accepted Accounting Principles in the United States ("GAAP"), AZZ has provided EBITDA and Adjusted EBITDA, which are non-GAAP measures. Management believes that the presentation of these measures provides investors with a greater transparency comparison of operating results across a broad spectrum of companies, which provides a more complete understanding of AZZ's financial performance, competitive position and prospects for the future. Management also believes that investors regularly rely on non-GAAP financial measures, such as EBITDA and Adjusted EBITDA, to assess operating performance and that such measures may highlight trends in the Company's business that may not otherwise be apparent when relying on financial measures calculated in accordance with GAAP.



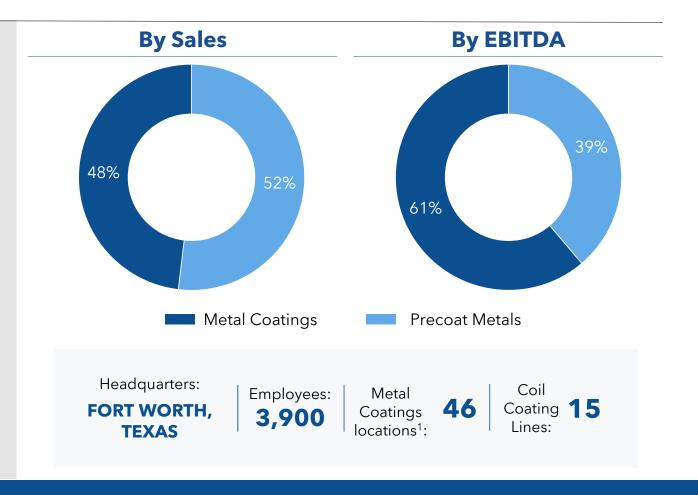
AZZ Snapshot

AZZ is North America's largest independent hot-dip galvanizing and coil coating solutions company with #1 positions in both markets

\$1.3 billionFY2023 Sales

\$267.4mmAdj. EBITDA

~20.2% Adj. EBITDA Margin





AZZ Provides Technologically Advanced Metal Coatings and Related Value-Added Services

Highly differentiated solutions provider distinguished by scale, technology, customer service, breadth of offerings and proprietary know-how

Industry Leading Business Segments



METAL COATINGS
Protects and extends the life of
fabricated steel structures and
components from the effects of
corrosion, lasting decades



PRECOAT METALS

Advanced application of protective and decorative coatings and related valueadded services for steel and aluminum coil

Why AZZ

Shared Value

Propositions

and Culture

Across Both

Segments

- Irreplicable Footprint reflects scaled, purpose-built network and provides proximity and cost advantages
- World Class Cost, Efficiency and Environmental Benefits vs. other coatings applications drive increasing demand
- Industry-Leading Management Team and centralized operating model drives strategic initiatives and operational excellence
- Strategic Redundancy and Operational Flexibility provides unmatched service and optionality
- Warehousing/Storage provides significant value to customers, while providing insight into sales pipeline
- Value-Added Processing support across several end markets


Leading Positions Across Several End Markets

















North America's largest independent hot-dip galvanizing and coil coating company

Irreplaceable footprint provides cost advantages and enables service capabilities to customers

Diversified and resilient end markets with secular growth tailwinds

Value-added tolling business model protects margins, limits metal commodity exposure, and minimizes NWC intensity

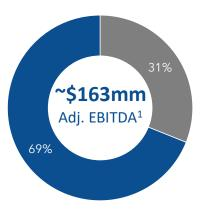
Best-in-class margins, returns and free cash flow

Mission-driven, experienced management team



Portfolio Transformation Creates a Focused Market Leader in Protective Coating Solutions with High Margins

AZZ in 2019¹

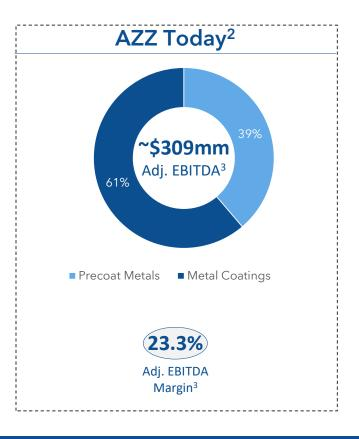


- AZZ Infrastructure Solutions
- Metal Coatings



Acquisition of Precoat Metals

Divestiture of AZZ
Infrastructure
Solutions



#1 in Hot-Dip Galvanizing and Coil Coating Businesses Across Large and Diverse Served Markets

METAL COATINGS

Galvanizing, powder coatings, plating, anodizing

Capabilities











Addressable Market



~\$2.1 billion

PRECOAT METALS

Continuous coil coating with value-added shape correction, embossing, slitting, blanking



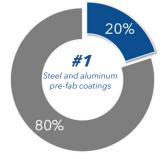








■ Competitors

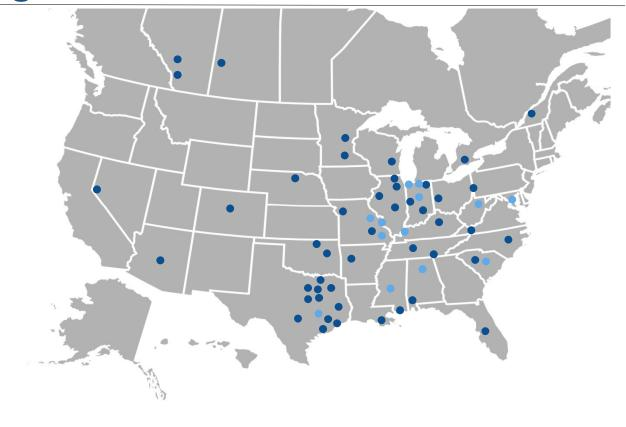


~\$3.7 billion

Scale and Proximity to Customers Drives Significant Cost and Service Advantages

North America's Largest Independent Hot-Dip Galvanizing and Coil Coating Company

- Precoat Metals Locations (13)
- Metal Coatings Locations (46)





Trusted Long-Term Partner to Large, Blue Chip Customer Base

85%+ of Top 25 Customers'
Relationships Span 10+ Years

Growing Base of Over 3,000+ Customers

Diverse Customer Profile,
No Single Customer >5% of
Sales

Select Customers

Construction & Building Products











HVAC and Appliances











Transmission & Distribution





Transportation













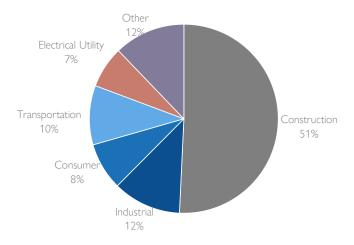








FY2023 Sales

















INFRASTRUCTURE AND RENEWABLES INVESTMENT



RESHORING MANUFACTURING







CONVERSION FROM PLASTICS TO ALUMINUM



Significant Macro Tailwinds from the American Infrastructure Investment and Jobs Act

Roads, Bridges and Major Projects

Investment: \$110bn





Investment to repair over 45,000 bridges and 1 in 5 miles of highways which are in poor condition

Our Metal Coatings segment provides hot-dip galvanizing for many end uses including guardrails, signs, bridges and light poles



Clean Energy and Power

Investment: \$65bn





Investment in clean energy transmission and grid by building thousands of miles of transmission lines

Our Metal Coatings segment provides hot-dip galvanizing for transmission, distribution and solar, including monopoles and lattice towers



Water, Airports and Other

Investment: +\$75bn





Investment to improve critical infrastructure for water including both waste and drinking water, airports and data centers among many other areas

Our Precoat Metals segment provides aesthetic coatings for the metal used in data centers, airports, and other critical infrastructure





Tolling Model Limits Metal Commodity Cost Exposure

Limited exposure to metal price



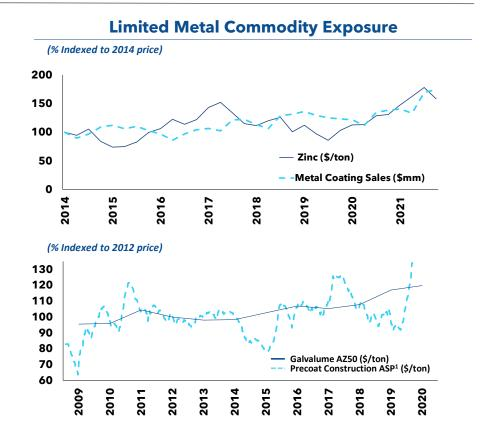
Value-added pricing model



Highly variable cost structure with flexible operating model

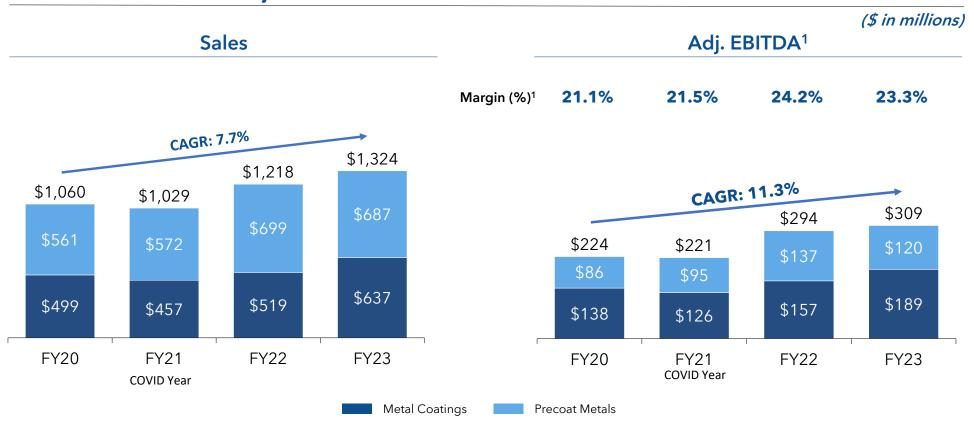


Consistent strong earnings and cash flow





Both Businesses Have Delivered Robust Top-line Growth and Profitability





Mission-Driven, Experienced Management Team

Our Mission

Create superior value in a culture where people can grow and TRAITS matter.

We are diverse, collaborative, and service-minded, operating in a culture of TRAITS...Trust, Respect, Accountability, Integrity, Teamwork, and Sustainability

Leadership Highlights

+200 years of combined industry experience

Senior corporate leadership with tenure and track record at AZZ

Proven industry leaders at respective coatings businesses

Executed and integrated multiple acquisitions, including transformational M&A

Track record of success















Tom Ferguson President and Chief **Executive Officer**



Philip Schlom Chief Financial Officer



Bryan Stovall President & COO Metal Coatings



Kurt Russell President & COO Precoat Metals



Tara Mackey Chief Legal Officer



Matt Emery Chief Information and Human Resources Officer



David Nark SVP of Marketing, Communications and **Investor Relations**



Chris Bacius Vice President **Business Development**



Committed to ESG & Sustainability





∰ Social

Environmental

Extensive re-use and recycling of zinc, aluminum, steel, water and chemical solutions

Highlights

Launching baseline Scope 3 supply chain sustainability survey in FY2024

~51.6% of our employee base is diverse

Safety culture and training reduces workplace incidents through continuous improvement

We provide several employee benefits, talent development programs and succession planning for all functions

Our Board has race, gender, age and skills diversity

All directors are independent except our CEO

Board oversight of ESG policies and sustainability

ESG Targets

- 10% Scope 1 & 2 emissions reduction of FY2023 GHG emissions intensity by 2033
- Report hazardous waste intensity based on tons produced and absolute values for recycled products and manufacturing by-products starting FY2024
- Committed to 3rd party audits for safety, energy efficiency and waste streams for FY2024 and sharing of audit results and best practices across all facilities
- Will begin to report sales into green/low carbon endmarkets in FY2024 and further develop our disclosures relating to AZZ's current role and participation in the transition to a low carbon economy.



Committed to

Sustainability

Governance

Completed expert-assisted ESG materiality assessment in FY2023 and developed initial ESG strategic roadmap

FY2024 implementation of industry leading ESG data management, reporting, assurance and disclosure system

Sustainability Council with Board oversight

Sustainability is integrated into Company operations, culture and annual performance objectives

Focused on Employee Safety, Professional and Personal Development, Diversity and Continuous Improvement



Financial Overview



Premier Margin and Cash Flow Profile





3-Year Median FCF Conversion (EBITDA less Capex / EBITDA)



3-Year Median NWC as % Sales



Key AZZ Value Drivers of Profitability

- ✓ Differentiated solutions command strong gross margins
- √ Flexible, efficient operating model supports attractive EBITDA margin
- √ Tolling model limits NWC needs
- ✓ Well-invested footprint with nominal maintenance capex requirements
- ✓ Significant tax attributes with ~\$100 million² net present value of cash tax savings in first 5 years, and ~\$150 million in total



Note: Coatings peers include Valmont Industries (coating segment), Cornerstone Metal Coatings (commercial segment), Oerlikon Balzers and Hill & Smith; Service Centers peers include

Reliance Steel & Aluminum, Worthington Industries, Ryerson, and Russel Metals; Steel Mills peers include BlueScope, Steel Dynamics, Nucor, and Ternium; AZZ FY based on February year-end

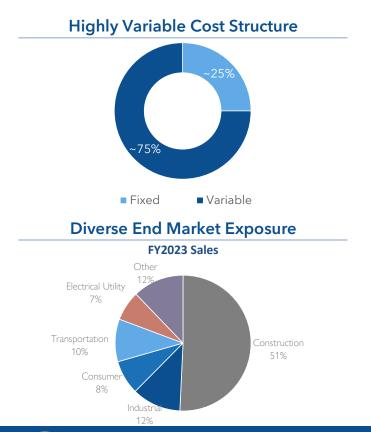
(1) Represents latest AZZ NWC pro forma for Precoat and AIS divestiture

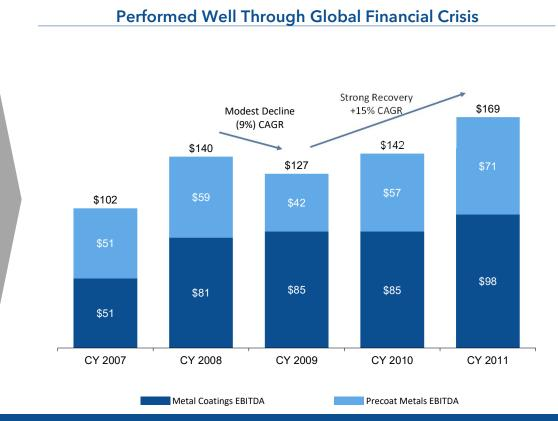
(2) Cash tax savings come from write-up of Precoat assets; not included in cash conversion metrics

(3) Includes corporate expens

Proven Resilience Through Challenging Cycles









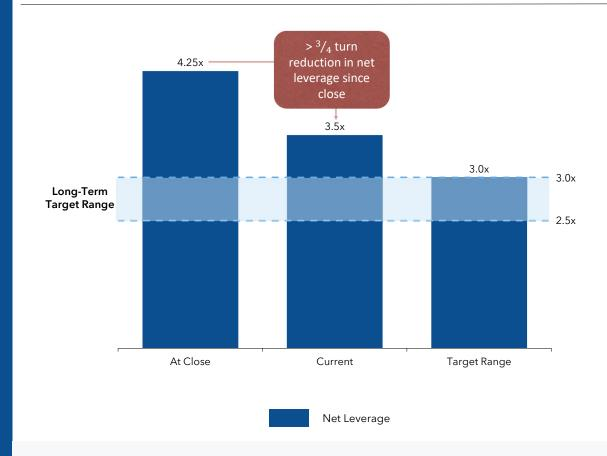
Capital structure with no maturities until 2027

Strong cash flow generation supports near-term deleveraging priority

Business expected to generate ~\$200mm in free cash flow in first year post-close

Transaction tax attributes ensures limited cash taxes

Rapid Deleveraging Profile





Our Capital Allocation Priorities

Investments High ROIC



- Organic growth
- Strategic customer partnerships
- Productivity

Reduce Leverage



■ 3.0x leverage by February 2024

Acquisitions /

Opportunistic, highly accretive bolt-on acquisitions

Return **Capital**



Committed to sustaining dividends




High ROIC Strategic Investment: New Precoat Coating Line

In November 2022, AZZ announced the construction of a new aluminum coil coating line outside St. Louis, Missouri with an estimated completion date of August 2024

Compelling Strategic and Financial Investment...

- Enables Precoat to benefit from secular shift to aluminum cans
- Sales of \$60+ million by 2026 at an EBITDA margin above
 Precoat overall margin
- ROIC well in excess of return of cost of capital
- Long-term contractual customer commitments for over 75% of the new capacity



...Achieved While Still Meeting Deleveraging Goals

- Remain committed to reducing net leverage to 3.0x by February 2024
- Sale leaseback reduces initial capital investment to \$60 million (remainder of \$110 million project financed via a lease)



FY2024 Guidance

| | FY2024 Guidance - Continuing Operations |
|----------------------|---|
| Sales ⁽¹⁾ | \$1,400 - \$1,550m Sales |
| Adjusted | \$300 - \$325m |
| EBITDA | Adjusted EBITDA |
| Adjusted | \$3.85 - \$4.35 |
| EPS ⁽²⁾ | Adjusted EPS |





- 1 Drive Organic Growth
 - Continued emphasis on customer service and quality
 - Invest in capacity to support specific customer demand
- Sustain Target EBITDA Range
 - Metal Coatings EBITDA 25-30%
 - Precoat Metals EBITDA 17-22%
- **3** Optimize Corporate Structure With Simplified Metal Coatings Focus
- 4 Rapidly De-lever and De-risk

 Strong cash flow and earnings support deleveraging to 2.5x-3.0x
- Drive Operational Productivity and Efficiency Improvements
- 6 Maintain Emphasis on Leadership and Talent Development



Appendix



Reg "G" Tables



Continuing Operations Non-GAAP Disclosure

| | Three Months ended February 28, | | | | | | | Year Ended February 28, | | | | | | | |
|---|---------------------------------|---------|-----|----------------------------------|----|--------|------|----------------------------------|---------|-------------------------------------|-----------|-------------------------------------|--|--|--|
| | 2023 | | | 2022 | | | | 20 | 23 | 2022 | | | | | |
| | | Amount | Dil | Per uted Share ⁽¹⁾ | | Amount | Dile | Per uted Share ⁽¹⁾ | Amount | Per Diluted Share ⁽¹⁾ | Amount | Per Diluted Share ⁽¹⁾ | | | |
| Net income from continuing operations | \$ | 7,427 | \$ | _ : | \$ | 11,322 | \$ | \$ | 66,339 | \$ — | \$ 49,817 | \$ — | | | |
| Less: Series A Preferred Stock dividends | | (3,600) | | _ | | _ | | _ | (8,240) | _ | _ | _ | | | |
| Net income (loss) from continuing operations available to common shareholders | | 3,827 | | 0.15 | | 11,322 | | 0.45 | 58,099 | 2.33 | 49,817 | 1.99 | | | |
| Net income available to common shareholders and diluted earnings per share from continuing operations | | 3,827 | | _ | | 11,322 | | _ | 58,099 | _ | 49,817 | _ | | | |
| Adjustments: | | | | | | | | | | | | | | | |
| Acquisition and transaction related expenditures ⁽²⁾ | | _ | | _ | | 1,554 | | 0.06 | 15,320 | 0.61 | 1,554 | 0.06 | | | |
| Amortization of intangible assets | | 4,998 | | 0.20 | | 1,662 | | 0.07 | 22,613 | 0.91 | 6,658 | 0.27 | | | |
| Subtotal | | 4,998 | | 0.20 | | 3,216 | | 0.13 | 37,933 | 1.51 | 8,212 | 0.33 | | | |
| Tax impact ⁽³⁾ | | (1,200) | | (0.05) | | (708) | | (0.03) | (9,104) | (0.36) | (1,881) | (0.08) | | | |
| Total adjustments | | 3,798 | | 0.15 | | 2,508 | | 0.10 | 28,829 | 1.15 | 6,331 | 0.25 | | | |
| Adjusted earnings and adjusted earnings per share from continuing operations ⁽⁴⁾ | \$ | 7,625 | \$ | 0.30 | \$ | 13,830 | \$ | 0.56 \$ | 86,928 | \$ 3.48 | \$ 56,148 | \$ 2.24 | | | |

⁽¹⁾ Earnings per share amounts included in the table above may not sum due to rounding differences.

⁽²⁾ Includes Corporate expenses related to the Precoat Metals acquisition, as well as the divestiture of AZZ Infrastructure Solutions business into the AIS JV.

⁽³⁾ The non-GAAP effective tax rates for the three months ended February 28, 2023 and 2022 were 24.0% and 22.0%, respectfully. The non-GAAP effective tax rates for the full year fiscal 2023 and 2022 were 24.0% and 22.9%, respectively.

⁽⁴⁾ Adjusted earnings from continuing operations includes \$1.6 million and \$2.6 million of equity in earnings for the three months ended February 28, 2023 and full year fiscal 2023, respectively.



Non-GAAP Disclosure of Continuing Operations Adjusted EBITDA

| | Three Months Ended February 28, | | | | | Year Ended February 28, | | | |
|--|---------------------------------|----|--------|----|---------|----------------------------|---------|--|--|
| | 2023 | | 2022 | | 2023 | | 2022 | | |
| Net income from continuing operations | \$ 7,427 | \$ | 11,322 | \$ | 66,339 | \$ | 49,817 | | |
| Interest expense | 27,061 | | 1,345 | | 88,800 | | 6,363 | | |
| Income tax (benefit) expense | 3,956 | | 4,436 | | 22,336 | | 23,214 | | |
| Depreciation and amortization | 18,777 | | 8,252 | | 74,590 | | 32,081 | | |
| Acquisition and transaction related-expenditures | _ | | 1,554 | | 15,320 | | 1,554 | | |
| Adjusted EBITDA | \$ 57,221 | \$ | 26,909 | \$ | 267,385 | \$ | 113,029 | | |



Non-GAAP Segment Disclosure from Continuing Operations (Metal Coatings and Precoat Metals)

| | | Three Mo | nths Ei | Year Ended February 28, | | | | |
|---------------------------------------|----|----------|---------|----------------------------|----|--|------|----------|
| | | | 2022 | 2023 | | <u>. </u> | 2022 | |
| Metal Coatings | | | | | | | | |
| Operating income | \$ | 32,141 | \$ | 31,960 | \$ | 155,954 | \$ | 128,758 |
| Depreciation and amortization expense | | 8,170 | | 7,843 | | 32,955 | | 30,453 |
| Adjusted EBITDA | \$ | 40,311 | \$ | 39,803 | \$ | 188,909 | \$ | 159,211 |
| Precoat Metals | | | | | | | | |
| Operating income | \$ | 15,595 | \$ | _ | \$ | 79,509 | \$ | _ |
| Depreciation and amortization expense | | 10,309 | | _ | | 40,199 | | _ |
| Adjusted EBITDA | \$ | 25,904 | \$ | | \$ | 119,708 | \$ | _ |
| Corporate | | | | | | | | |
| Operating income | \$ | (11,541) | \$ | (14,926) | \$ | (61,825) | \$ | (49,539) |
| Consolidated operating income | \$ | 36,195 | \$ | 17,034 | \$ | 173,638 | \$ | 79,219 |